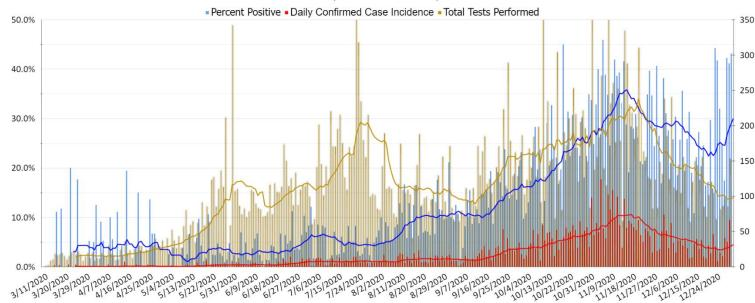
March 1st, 2020 - December 31st, 2020

Cumulative Case Counts			
Confirmed	5,343		
Probable	619		
Suspect	175		
Negative	27,295		
Confirmed Outbreaks	172		
Deaths	82		

COVID-19 Case Data (Epidemic Curve)

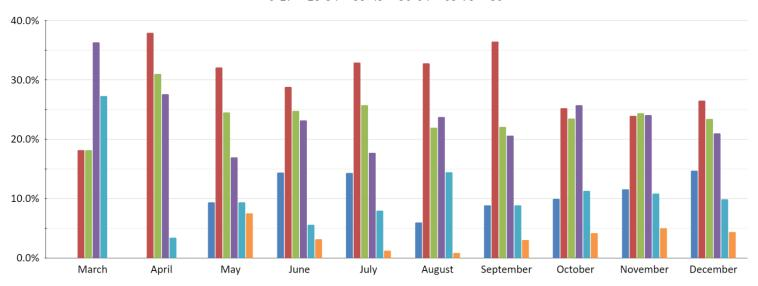
March 1, 2020 - December 31, 2020



Case Data by Age Group (Percentage of All Cases)

March 1, 2021 - December 31, 2020

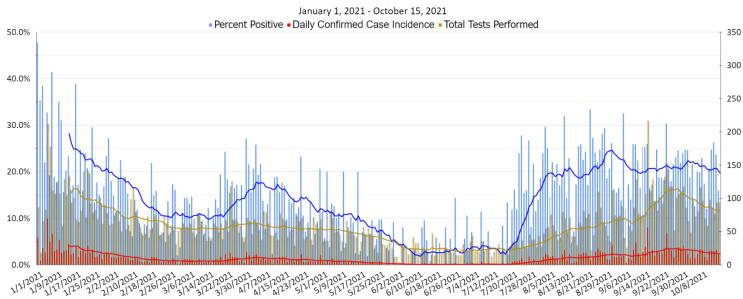
• 0-17 **•** 18-34 **•** 35-49 **•** 50-64 **•** 65-79 **•** 80+



January 1st, 2021 – October 15th, 2021

Cumulative Ca	se Counts	Vaccine Administration	
Confirmed	2,876	Partially Vaccinated	51.8%
Probable	640	Fully Vaccinated	49.6%
Suspect	166	Doses Administered (JCHD Jurisdiction Residents Only)	69,972
Negative	13,829	Approximately 600 doses of COVID-19 vaccine were	
Confirmed Outbreaks	63	administered to Jefferson County residents prior to	
Deaths	45	01/01/2021.	

COVID-19 Case Data (Epidemic Curve)



Case Data by Age Group (Percentage of All Cases)

January 1, 2021 - October 15, 2021

■ 0-17 ■ 18-34 ■ 35-49 ■ 50-64 ■ 65-79 ■ 80+

